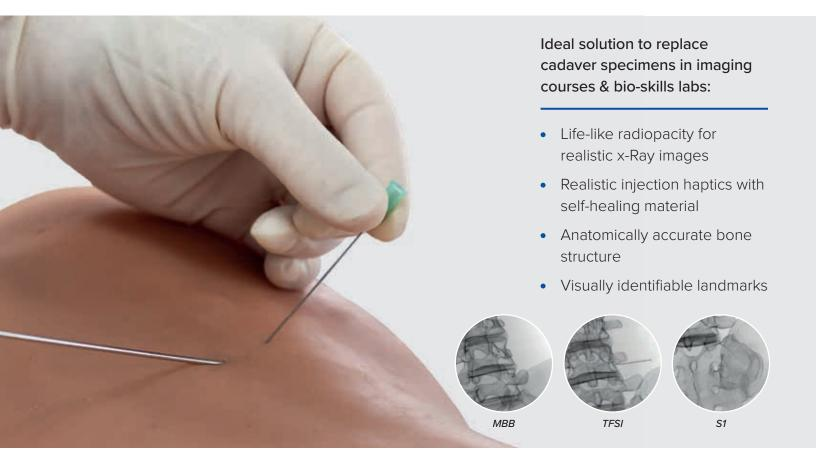


NEW

Image Guided Spinal Injection Trainers

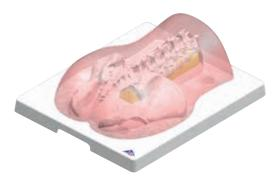
Improve outcomes of spine interventions with standardized image guided injection training.

The Image Guided Spinal Injection Trainers enable trainees and course participants to develop a three-dimensional understanding of the procedures for successful spine interventions. They will learn to correlate imaging with the spinal anatomy relevant to interventional pain procedures, to identify the target tissue and vulnerable structures using imaging and anatomic inspection, and to apply best practices to ensure patient safety during the interventional spine procedures.



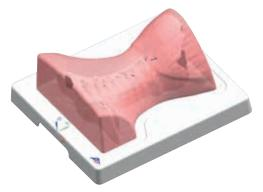
3bscientific.com

Image Guided Spinal Injection Trainers:





> Thoracic spine injection trainer (P66): 1021899



> Lumbar spine injection trainer (P65): 1021898 Cervical spine injection trainer (P67): 1021900

Skeletal Anatomy for imaging:		
Sacrum, S1-S3 (with sacral hiatus canal)	Vertebrae T3-T8	Occipital bone (cranial to external occipital protuberance)
llium, bilateral without ischial bone and hip joint	Ribs 3-8	Vertebrae C1-Th2
Vertebrae T12-L5		Ribs 1 and 2
Соссух		

Interventional spine procedures:

Transforaminal Epidural Steroid Injections (TFSI)	Thoracic Interlaminar Injection	Landmark Guided Techniques
Intralaminar Epidural linjection	Thoracic Transforaminal Injection	Medial Branch Block
Facet Blocks	Thoracic Facet Joints ilnjection Intraarticular	Interlaminar Epidural Injection
Medial Branch Block (MBB/RF)	Thoracic Medial Branch Block & Radiofrequency Technique	Occipital Block
S1-block	Intercostal Blockade	Facet Radiofrequency Denervation
Sacroiliac Joint Injection (SIJ-injection)	An artificial pleura gives realistic feedback when injuring the pleura during the injection.	C1/C2 Intraarticular
		Cervical Facet Intraarticular

> Scan code and watch video of the self-healing material



The trainers are especially suitable for use in imaging courses thanks to these technical features:

- Self-Sealing material can be used repeatedly for injection training
- Completely portable with a secure transport box
- Durable construction, easy to clean

Each Image Guided Injection Trainer is delivered with:

- 1 secure transport box
- 1 protective cover
- 1 bottle of 20 ml lubricant
- 1 container of talcum powder

> More information online at 3bscientific.com